

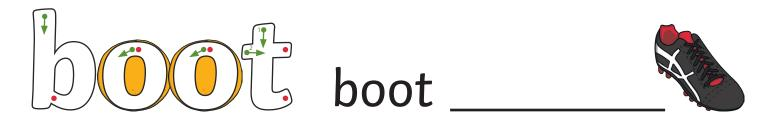
Pupil Workbook Level 3 Week 9 Recap Level 3 Weeks 5 - 7

Name:

Focus: oo, oo, ar, or



1. Form the letters and write the words.

















Focus: oo, oo, ar, or

2. Alphabet match.

Draw a line to match the capital letters to their lower-case partners. K H O N V v o k h n

3. Read the tricky words.

Colour the parts of the words you find tricky.

4. Read the sentences.

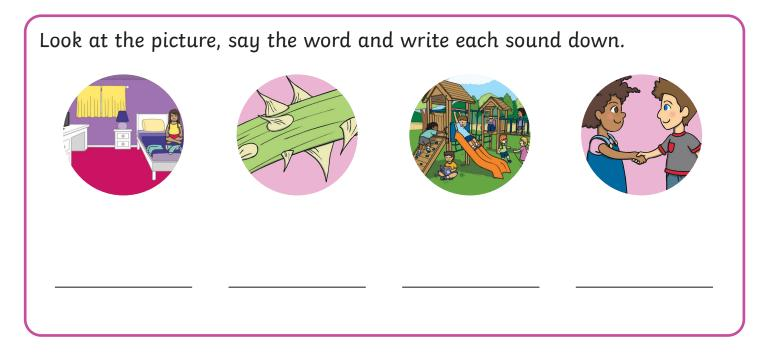
Read these silly questions and answer them by circling 'yes' or 'no'.					
Can a tool look cool?	yes	no			
Will I see a shark on a farm?	yes	no			
Can you toot a horn?	yes	no	J		






Focus: oo, oo, ar, or

5. Spell the words.



6. Write the sentence.











Level 3 Week 9 Lesson 2 Focus: **ur**, **ow**, **oi**, **ear** W OI e 1. Form the letters and write the words. surf_____ SIL boil _____ i town gear ____



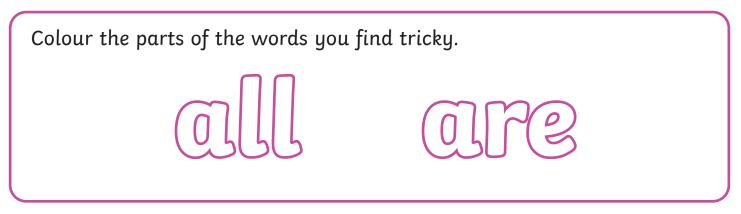


Focus: ur, ow, oi, ear

2. Find the digraphs and trigraph.

Circle each ur, ow, oi and ear that you can see.					
ee	ng	ow	οί	ear	igh
sh	οί	th	ur	ll	igh
οί	ear	οα	ow	00	ur

3. Read the tricky words.



4. Read the sentences.

Read these silly questions and answer them by circling 'yes' or 'no'.

Can a cow get sunburn?	yes	no
Can I boil a turnip?	yes	no
Will an ear hear a howl?	yes	no






Focus: ur, ow, oi, ear

5. Spell the words.

Look at the picture, say the word and write each sound down.

6. Write the sentence.












Focus: air, ure, er

air ure er

1. Form the letters and write the words



waiter _



manure





visit twinkl.com



Focus: air, ure, er

2. Alphabet match.

Draw a line to match the capital letters to their lower-case partners. D P I G A a g i p d

3. Read the tricky words.

Colour the parts of the words you find tricky.

4. Read the sentences.

Read these silly questions and answer them by circling 'yes' or 'no'.				
Is it hotter in the summer?	yes	no		
Can a farmer get a haircut? yes no				
Will manure cure a fox?	yes	no	J	






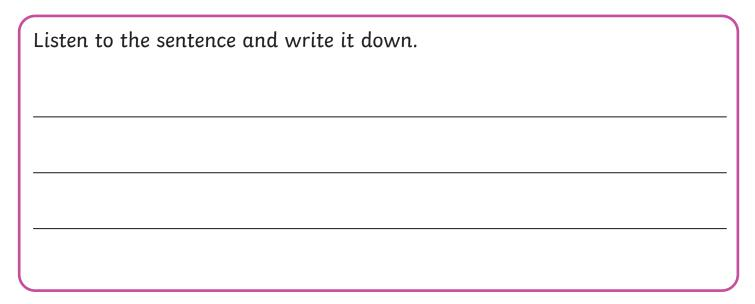
Focus: air, ure, er

5. Spell the words.

Look at the picture, say the word and write each sound down.



6. Write the sentence.



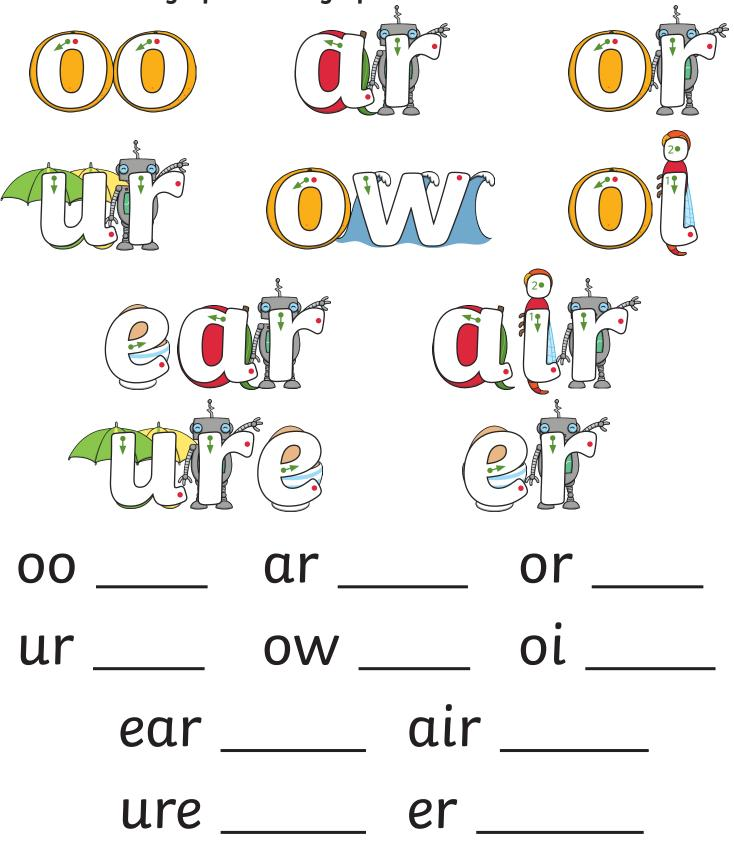






Focus: recap weeks 5 - 7

1. Form the digraphs and trigraphs.





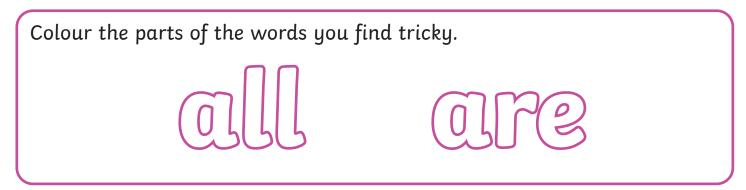


Focus: recap weeks 5 - 7

2. Find the trigraphs.

Circle each ear, air and ure that you can see.					
ee	air	ow	οί	ear	igh
sh	oi th	ur	air	igh	ure
or	ear	οα	ow	ure	00

3. Read the tricky words.



4. Read the sentences.

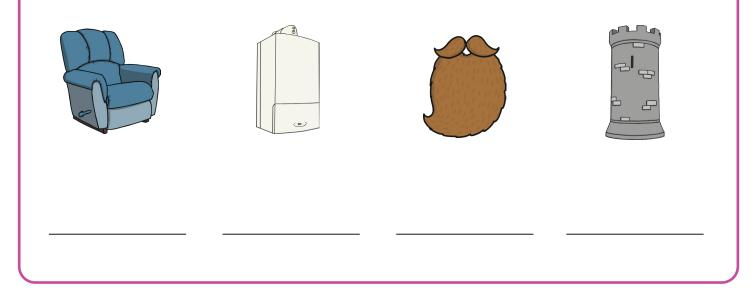
Read these silly questions and answer them by circling 'yes' or 'no'.					
Can a boot boil in a pan? yes no					
Is an airport bigger than a church? yes no					
Is it hard to hear a bee?	yes	no			
Will manure fit in a cowshed?	yes	no			



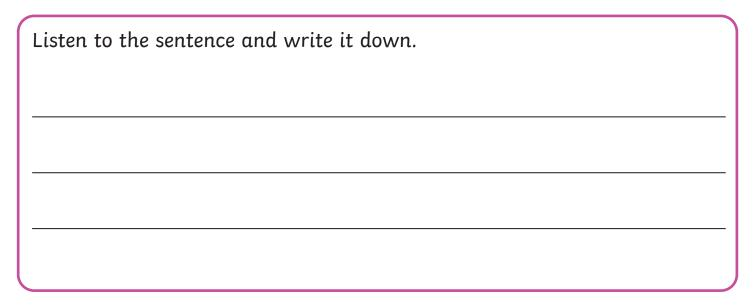


5. Spell the words.

Look at the picture, say the word and write each sound down.



6. Write the sentence.











1. Read the sentences.

Sound out and blend the sounds to read the words. Remember, you can add sound buttons to help you. Circle the tricky words 'all' and 'are' each time you spot them.

Sam and Kit are visiting a farm. Jack is the farmer and he hears them ring the bell. He was up fixing the roof.

All of them are going to shear the sheep in the barn. The sheep dog has to gather up all of the sheep and herd them into the barn. Kit can see manure on the path. Yuck!

The chickens join Kit and Sam. They are all pecking seeds. Sam can hear a duck quack and a cow moo, too. It is fun on the farm.

2. Complete the silly sentences.

Choose from the words below.					
I will go	with a	in			
Sit	on the	in the			
Word Bank shark, bedroom, summer, chair, surfing, down					



